

MAROC

NATURALIS COLLECTIONS



NATURALIS COLLECTIONS

WHETHER YOU ARE A TRUE BELIEVER IN THE GREEN MOVEMENT OR
YOU'RE JUST PASSIONATE IN BRINGING THE BEAUTY OF NATURE INTO
YOUR HOME, THERE'S NO DENYING THE APPEAL OF NATURAL
MATERIALS IN INTERIOR DESIGN.

NATURALIS, A BEAUTIFUL COLLECTION OF PORCELAIN TILE DESIGNS
INSPIRED BY NATURAL STONE. GORGEOUS AND EXTREMELY DURABLE,
STONE-LOOK TILE IS DEFINITELY A SMART CHOICE FOR FLOORS AND
WALLS, AND VERY EASY TO TAKE CARE OF AS WELL. WITH ITS FINE
VARIETY OF MODERN DESIGNS AND SIZES, NATURALIS IS SURE TO ADD
AN ELEGANT TOUCH TO ANY DÉCOR SCHEME.

BY WIFI CERAMICHE

CINDER

MAR612014MGB
Lappato On Natural Surface

■ 60x120



MARRONE

■ MAR612015MGB Lappato On Natural Surface

■ 60x120




COAL

MAR612016MGB
Lappato On Natural Surface


■ 60x120

















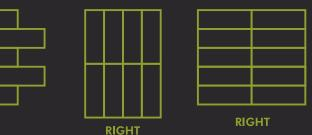


INSTALLATION TIPS

- O1 Inspect all product prior to installation for any visible defects or unacceptable colour/shade variation. Claims are not accepted after installation.
- O2 A 1/4" square-notched trowel is suggested for applying the thin-set.
- O3 Before grouting, allow the mortar base to dry for 24 to 48 hours
- The tiles can be cleaned with clear water and/or a neutral liquid cleaner. Apply the cleaning solution to the properly installed tile using a cloth mop or non-abrasive towel. Follow the application with a clear water rinse and wipe dry to prevent film formation.
- O5 Sealing the tile is not recommanded, and acid cleaning the tile may result in substantial harm to the product; therefore if either of these applications are performed it will specifically void the warranty.
- Of INSTALLATION OF RECTANGULAR TILES:

 Staggered space should be kept within 10cm to 15cm to compensate for the warpage of rectangular tiles.

WRONG



OT Tile leveling system to prevent tile lippage is important, especially when dealing with large format tiles. Due to its design, a tile leveling system interlocks the tiles, ensuring that the surface remains smooth and flat while the thinset dries.





TECHINICAL SPECIFICATIONS

| DESCRIPTION | STANDARD TEST | MEASUREMENT UNIT | ISO STANDARD REQUIREMENT | WIF i |
|--|---|----------------------------|---|---|
| Length & Width | ISO 10545 - 2 | mm | ± 0.5% Max | ± 0.5% Max |
| Thickness | ISO 10545 - 2 | mm | ± 5.0% Max | ± 5.0% Max |
| Sides Straightness | ISO 10545 - 2 | mm | ± 0.5% Max | ± 0.5% Max |
| Rectangularity | ISO 10545 - 2 | mm | ± 0.6% Max | ± 0.6% Max |
| Flatness: a) Centre Curvature b) Edge Curvature c) Warpage | ISO 10545 - 2 ISO 10545 - 2 ISO 10545 - 2 | mm mm mm | ± 0.5% Max ± 0.5% Max ± 0.5% Max | ± 0,5% Max ± 0,5% Max ± 0,5% Max |
| Surface Quality | ISO 10545 - 2 | One major area of tiles | ≥ 95% free from visible defect | ≥ 95% free from visible defect |
| Water Absorption | ISO 10545 - 3 | Mass | ≤ 0.5% | 0.5% |
| Modulus of Rupture | ISO 10545 - 4 | N/mm2 | ≥ 35N/mm2 | ≥ 35N/mm2 |
| Deep Abrasion | ISO 10545 - 6 | mm3 | ≤ 175 mm3 | ≤ 175 mm3 |
| Surface Abrasion PEI ASTM C1027 | ISO 10545 - 7 | Visual Check | Manuf, to state Abrasion Class, Cycle Passed | Manuf, to state Abrasion Class, Cycle Passed |
| Crazing Test | ISO 10545 - 11 | Visual Check | Not Applicable for porcelain tiles | Not Applicable for porcelain tiles |
| Frost Resistance | ISO 10545 - 12 | Visual Check | Required | Required |
| Chemical Resistance (Low Cons.) | ISO 10545 - 13 | Visual Check | Manuf, to state | Manuf. to state |
| Chemical Resistance (Household/Swimming Pool) | ISO 10545 - 13 | Visual Check | Max Visible Change On Cut Side | Max Visible Change On Cut Side |
| Stain Resistance | ISO 10545 - 14 | Visual Check | Class 3 Min | Class 3 Min |
| Coefficient of Friction | ISO 10545 - 17 | Manuf. to state | Manuf. to state | Manuf. to state |

Each different tiles series is produced to meet different performance requirements. For specific product technical performance, please request from **WIFI** sales team or their agent or distributor.

Colour Variations: Since the colour reproduction in this printed piece will vary from the actual tile colours, final selection should be made from tile samples Colour, shade and glaze variations may exist due to the inherent characteristics of porcelain tile.

WIFI CERAMICS

No. 13-17, Building A16, International Ceramics and Sanitary Ware City, Jihua West Road, Nanzhuang Town, Chancheng District, Foshan City Guangdong Province, China.

+86-757-8252 5001

info@wificeramics.com

www.wificeramics.com